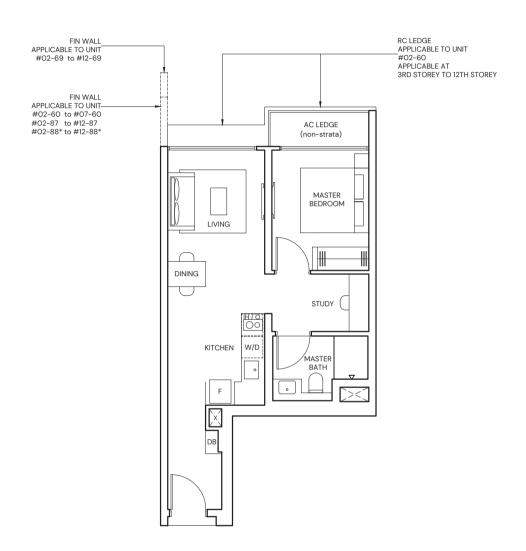


1-BEDROOM + STUDY

TYPE AS1

47sqm / 506 sqft

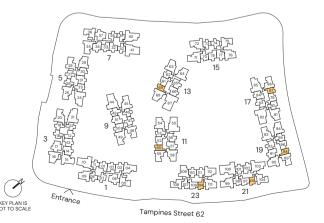
BLK 11 #02-60 to #07-60 BLK 19 #02-88* to #12-88* BLK 13 #02-69 to #12-69 BLK 21 #02-105 to #12-105 BLK 17 #02-87 to #12-87 BLK 23 #02-114 to #12-114



* Mirrored Unit

0 1 2 3 4 5M

Area includes Private Enclosed Space (PES) or Balcony, where applicable. All AC ledges and RC ledges (non-load bearing) are excluded from strata area. The plans are subjected to change as may be required by relevant authorities. All areas and measurements stated herein as approximate and subject to final survey.



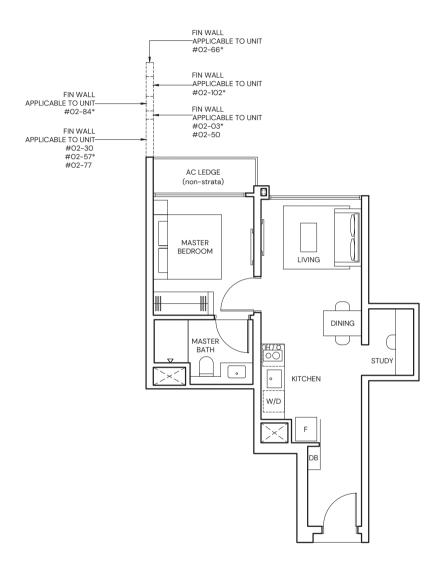
55

1-BEDROOM + STUDY

TYPE AS2

43 sqm / 463 sqft

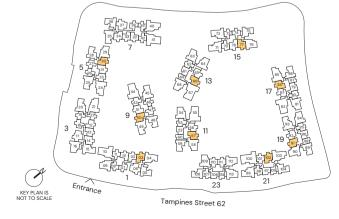
BLK 1 #02-03* BLK 11 #02-57* BLK 17 #02-84* BLK 5 #02-30 BLK 13 #02-66* BLK 19 #02-91 BLK 9 #02-50 BLK 15 #02-77 BLK 21 #02-102*



* Mirrored Unit



Area includes Private Enclosed Space (PES) or Balcony, where applicable. All AC ledges and RC ledges (non-load bearing) are excluded from strata area. The plans are subjected to change as may be required by relevant authorities. All areas and measurements stated herein as approximate and subject to final survey.

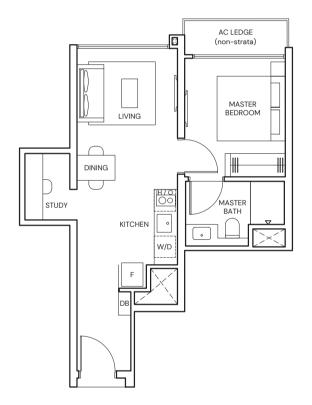


1-BEDROOM + STUDY

TYPE AS3

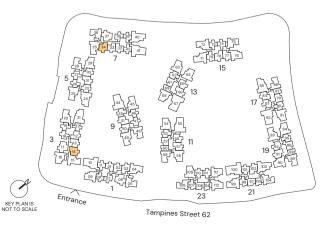
43 sqm / 463 sqft

BLK 3 #02-14 BLK 7 #02-34





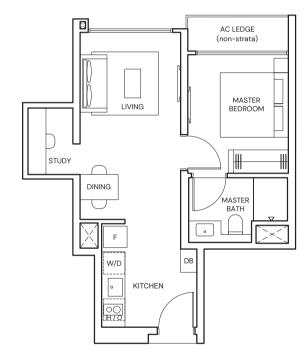
Area includes Private Enclosed Space (PES) or Balcony, where applicable. All AC ledges and RC ledges (non-load bearing) are excluded from strata area. The plans are subjected to change as may be required by relevant authorities. All areas and measurements stated herein as approximate and subject to final survey.

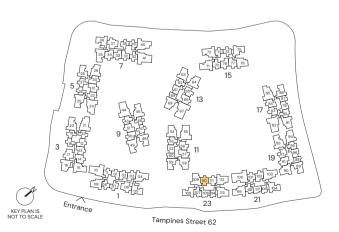


1-BEDROOM + STUDY

TYPE AS4 43 sqm / 463 sqft


BLK 23 #02-110







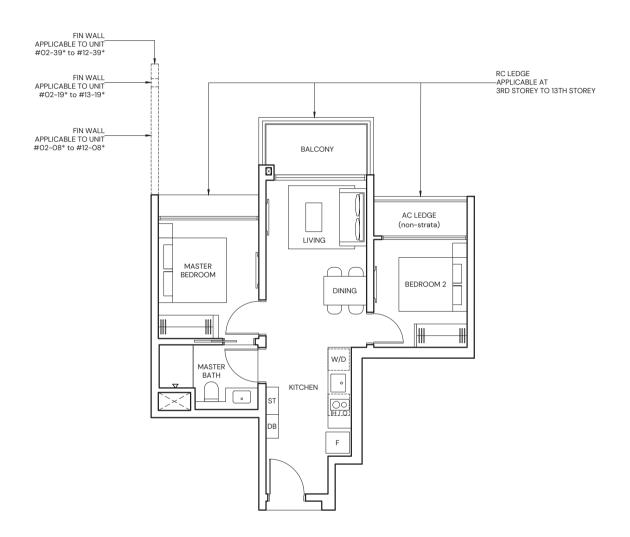
Area includes Private Enclosed Space (PES) or Balcony, where applicable. All AC ledges and RC ledges (non-load bearing) are excluded from strata area. The plans are subjected to change as may be required by relevant authorities. All areas and measurements stated herein as approximate and subject to final survey.



TYPE B1

55 sqm / 592 sqft

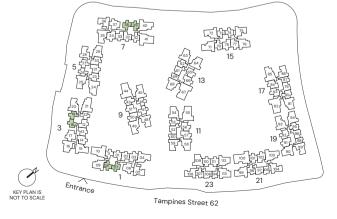
BLK 1 #02-07 to #12-07 BLK 3 #02-19* to #13-19* BLK 1 #02-08* to #12-08* BLK 7 #02-38 to #12-38 BLK 3 #02-18 to #13-18 BLK 7 #02-39* to #12-39*



* Mirrored Unit

2 4 5M

 $\label{lem:applicable} \mbox{Area includes Private Enclosed Space (PES) or Balcony, where applicable.}$ All AC ledges and RC ledges (non-load bearing) are excluded from strata area. The plans are subjected to change as may be required by relevant authorities. All areas and measurements stated herein as approximate and subject to final survey.



2-BEDROOM

TYPE B2

55 sqm / 592 sqft

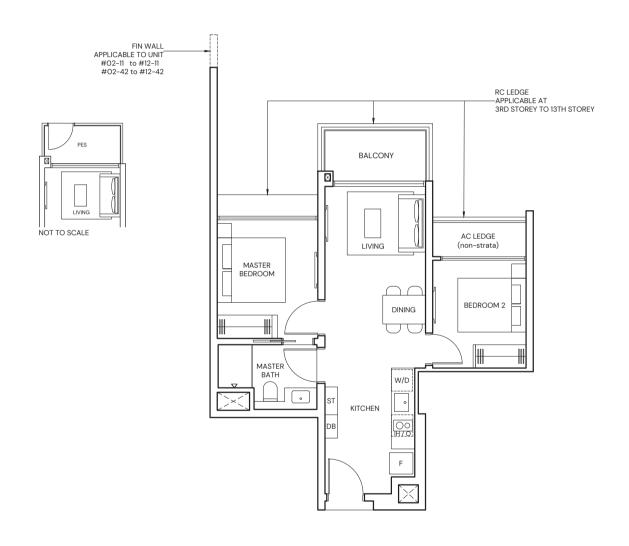
TYPE B2(p)

55 sqm / 592 sqft

BLK 1 #03-11 to #12-11 BLK 3 #03-22 to #13-22

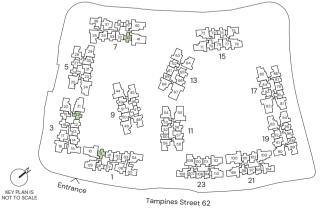
BLK 1 #02-11 BLK 3 #02-22

BLK 7 #03-42 to #12-42 BLK 7 #02-42



2 3 4 5M

 $\label{lem:problem} \mbox{Area includes Private Enclosed Space (PES) or Balcony, where applicable.}$ All AC ledges and RC ledges (non-load bearing) are excluded from strata area. The plans are subjected to change as may be required by relevant authorities. All areas and measurements stated herein as approximate and subject to final survey.

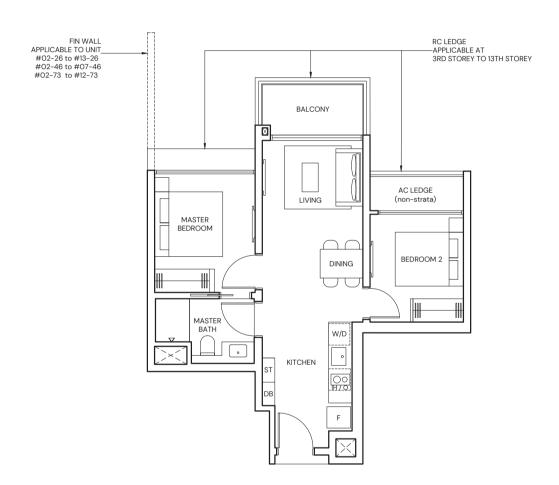


2-BFDROOM

TYPE B3

55 sqm / 592 sqft

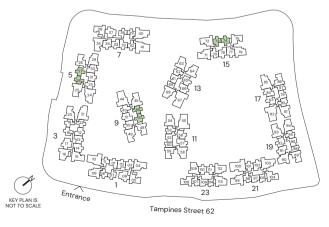
BLK 5 #02-26 to #13-26 BLK 9 #02-47* to #07-47*
BLK 5 #02-27* to #13-27* BLK 15 #02-73 to #12-73
BLK 9 #02-46 to #07-46 BLK 15 #02-74* to #12-74*



* Mirrored Unit

0 1 2 3 4 5M

Area includes Private Enclosed Space (PES) or Balcony, where applicable. All AC ledges and RC ledges (non-load bearing) are excluded from strata area. The plans are subjected to change as may be required by relevant authorities. All areas and measurements stated herein as approximate and subject to final survey.



2-BEDROOM PREMIUM

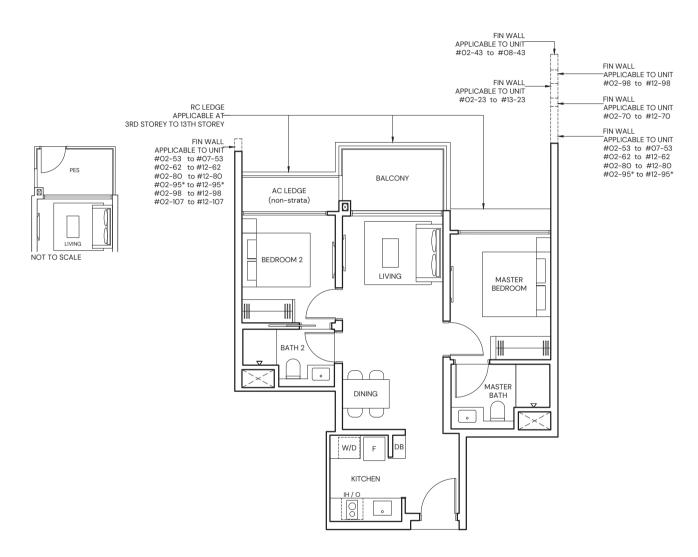
TYPF BP1

63 sqm / 678 sqft

BLK 5 #03-23 to #13-23 BLK 9 #03-43 to #08-43 BLK 11 #02-53 to #07-53 BLK 13 #02-62 to #12-62 BLK 15 #03-70 to #12-70 BLK 17 #02-80 to #12-80 BLK 19 #02-95* to #12-95* BLK 21 #02-98 to #12-98 BLK 23 #02-107 to #12-107

TYPE BP1(p) 63 sqm / 678 sqft

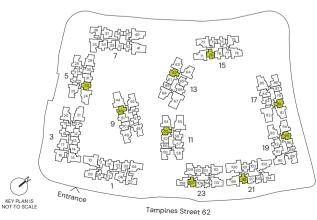
BLK 5 #02-23 BLK 9 #02-43 BLK 15 #02-70



* Mirrored Unit

0 1 2 3 4 5M

Area includes Private Enclosed Space (PES) or Balcony, where applicable. All AC ledges and RC ledges (non-load bearing) are excluded from strata area. The plans are subjected to change as may be required by relevant authorities. All areas and measurements stated herein as approximate and subject to final survey.



TYPF BP2

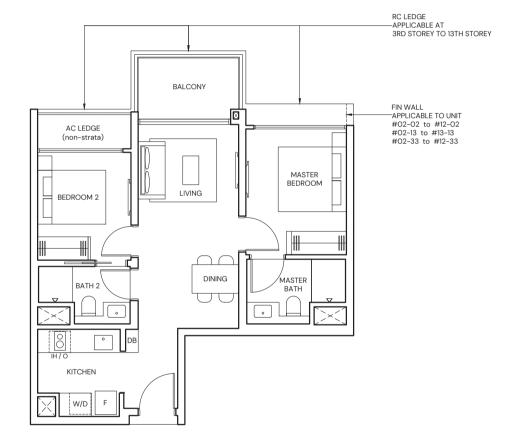
63 sqm / 678 sqft

BLK 1 #03-01* to #12-01* BLK 3 #03-13 to #13-13 BLK 1 #03-02 to #12-02 BLK 7 #03-32* to #12-32* BLK 3 #03-12* to #13-12* BLK 7 #03-33 to #12-33

TYPE BP2(p) 63 sqm / 678 sqft

BLK 1 #02-01* BLK 3 #02-13 BLK 1 #02-02 BLK 7 #02-32* BLK 3 #02-12* BLK 7 #02-33

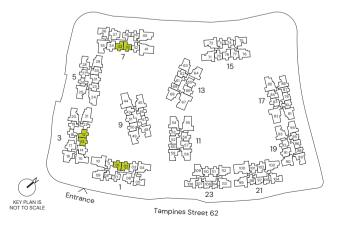
PES NOT TO SCALE



* Mirrored Unit

0 1 2 3 4 5M

Area includes Private Enclosed Space (PES) or Balcony, where applicable. All AC ledges and RC ledges (non-load bearing) are excluded from strata area. The plans are subjected to change as may be required by relevant authorities. All areas and measurements stated herein as approximate and subject to final survey.



2-BEDROOM PREMIUM

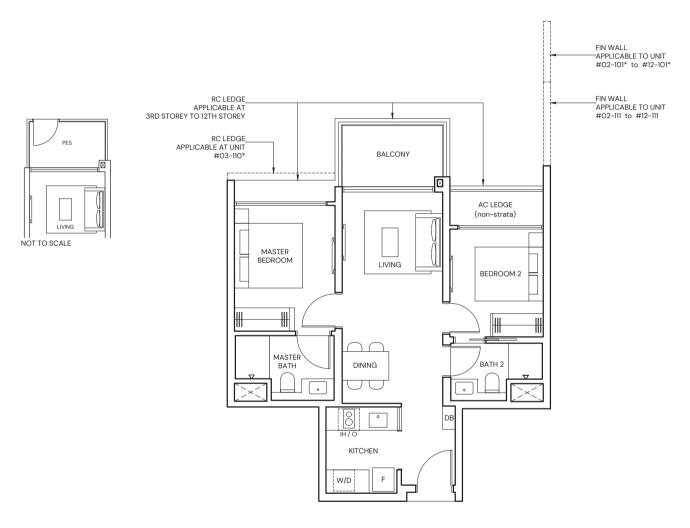
TYPE BP3

63 sqm / 678 sqft

BLK 21 #03-101* to #12-101* BLK 23 #03-110* to #12-110* BLK 23 #03-111 to #12-111

TYPE BP3(p) 63 sqm / 678 sqft

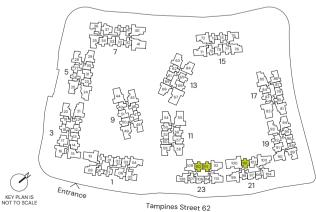
BLK 21 #02-101* BLK 23 #02-111



* Mirrored Unit

0 1 2 3 4 5

Area includes Private Enclosed Space (PES) or Balcony, where applicable. All AC ledges and RC ledges (non-load bearing) are excluded from strata area. The plans are subjected to change as may be required by relevant authorities. All areas and measurements stated herein as approximate and subject to final survey.



TYPE BP4

63 sqm / 678 sqft

BLK 11 #03-56 to #08-56 BLK 13 #03-65 to #12-65 BLK 17 #03-83 to #12-83 BLK 19 #03-92* to #12-92*

TYPE BP4(p)

63 sqm / 678 sqft

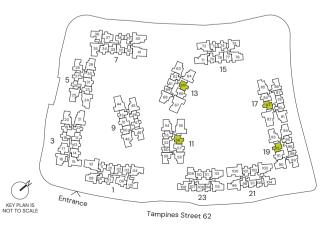
BLK 11 #02-56 BLK 13 #02-65 BLK 17 #02-83 BLK 19 #02-92*

RPLICABLE AT SRD STOREY TO 12TH STOREY BALCONY BALCONY BALCONY BALCONY BALCONY BALCONY BALCONY MASTER BEDROOM 2 BEDROOM 3 BEDROOM 3

* Mirrored Unit

0 1 2 3 4 5M

Area includes Private Enclosed Space (PES) or Balcony, where applicable. All AC ledges and RC ledges (non-load bearing) are excluded from strata area. The plans are subjected to change as may be required by relevant authorities. All areas and measurements stated herein as approximate and subject to final survey.

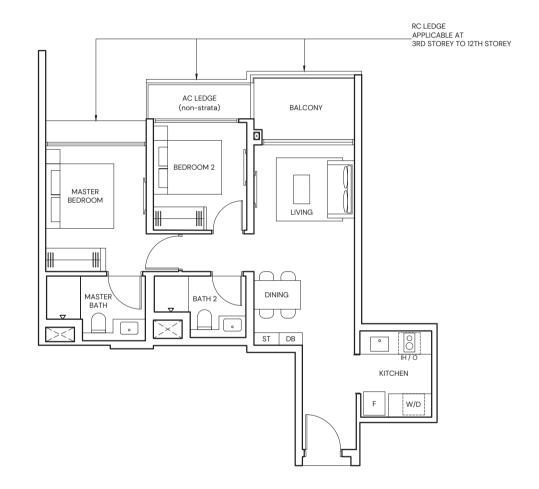


2-BEDROOM PREMIUM

TYPE BP5

67 sqm / 721 sqft

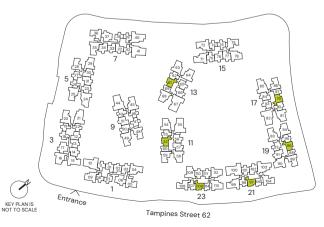
BLK 11 #02-52 to #07-52 BLK 19 #02-96* to #12-96* BLK 13 #02-61 to #12-61 BLK 21 #02-97 to #12-97 BLK 17 #02-79 to #12-79 BLK 23 #02-106 to #12-106



* Mirrored Unit

0 1 2 3 4 5

Area includes Private Enclosed Space (PES) or Balcony, where applicable. All AC ledges and RC ledges (non-load bearing) are excluded from strata area. The plans are subjected to change as may be required by relevant authorities. All areas and measurements stated herein as approximate and subject to final survey.



TYPE BPS1

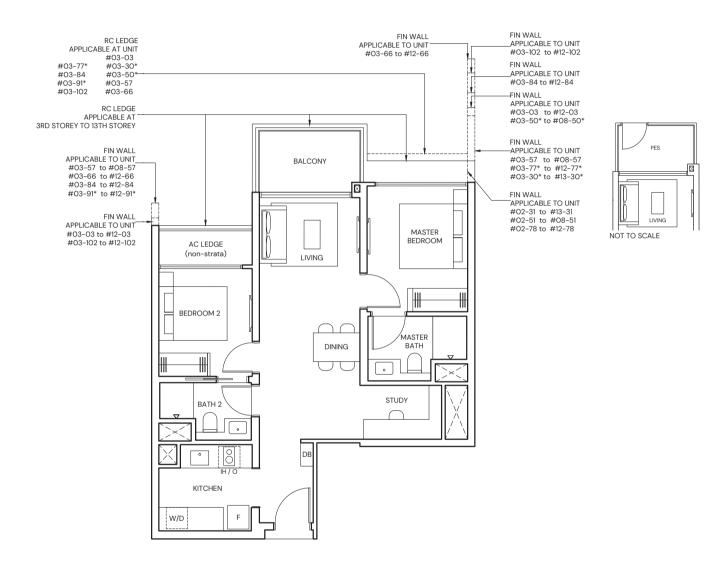
71 sqm / 764 sqft

BLK 1 #03-03 to #12-03 BLK 5 #03-30* to #13-30* BLK 5 #03-31 to #13-31 BLK 9 #03-50* to #08-50* BLK 9 #03-51 to #08-51 BLK 11 #03-57 to #08-57 BLK 13 #03-66 to #12-66 BLK 15 #03-77* to #12-77*

1 BLK 15 #03-78 to #12-78 BLK 17 #03-84 to #12-84 BLK 19 #03-91* to #12-91* BLK 21 #03-102 to #12-102

TYPE BPS1(p) 71 sqm / 764 sqft

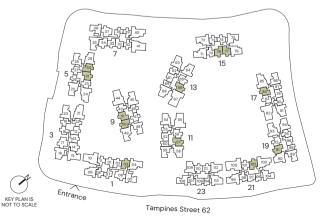
BLK 5 #02-31 BLK 9 #02-51 BLK 15 #02-78



* Mirrored Unit

0 1 2 3 4 5M

Area includes Private Enclosed Space (PES) or Balcony, where applicable. All AC ledges and RC ledges (non-load bearing) are excluded from strata area. The plans are subjected to change as may be required by relevant authorities. All areas and measurements stated herein as approximate and subject to final survey.

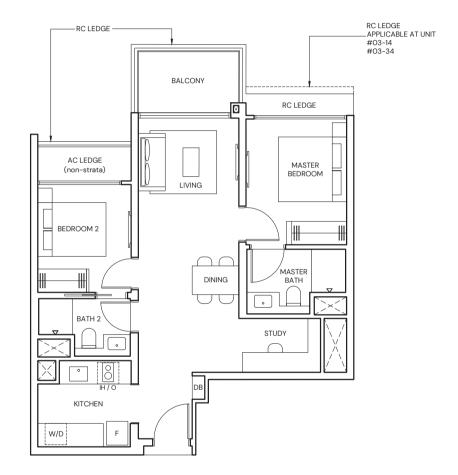


2-BEDROOM PREMIUM + STUDY

TYPE BPS2

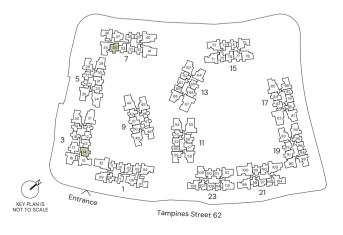
71 sqm / 764 sqft

BLK 3 #03-14 to #13-14 BLK 7 #03-34 to #12-34





Area includes Private Enclosed Space (PES) or Balcony, where applicable. All AC ledges and RC ledges (non-load bearing) are excluded from strata area. The plans are subjected to change as may be required by relevant authorities. All areas and measurements stated herein as approximate and subject to final survey.

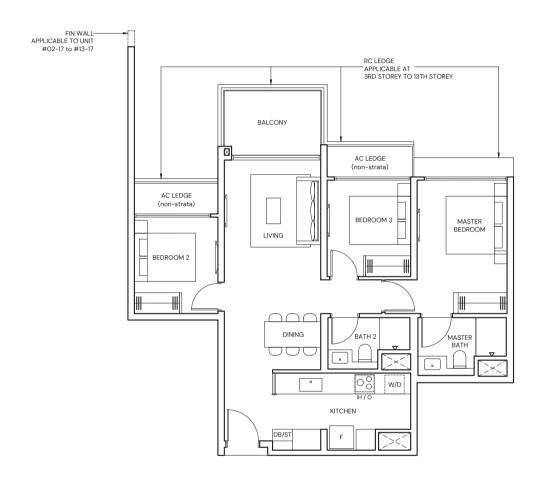





TYPE C1

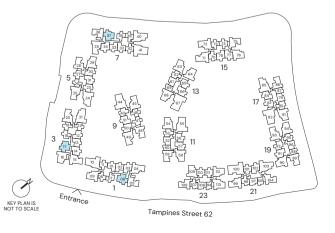
86 sqm / 926 sqft

BLK 1 #02-06 to #12-06 BLK 3 #02-17 to #13-17 BLK 7 #02-37 to #12-37





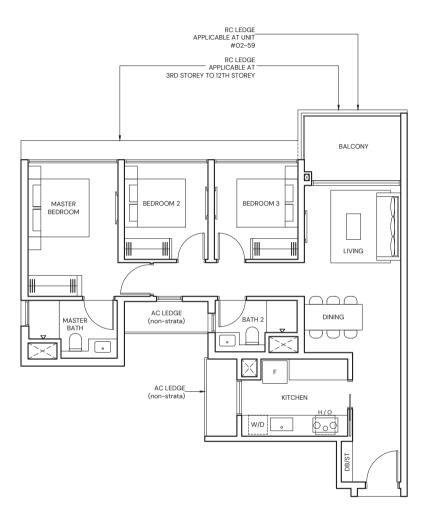
Area includes Private Enclosed Space (PES) or Balcony, where applicable. All AC ledges and RC ledges (non-load bearing) are excluded from strata area. The plans are subjected to change as may be required by relevant authorities. All areas and measurements stated herein as approximate and subject to final survey.



TYPE C2

87 sqm / 936 sqft

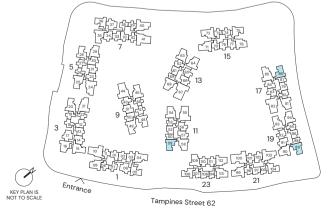
BLK 11 #02-59 to #07-59 BLK 17 #02-86 to #12-86 BLK 19 #02-89* to #12-89*



* Mirrored Unit

O 1 2 3 4 5M

Area includes Private Enclosed Space (PES) or Balcony, where applicable. All AC ledges and RC ledges (non-load bearing) are excluded from strata area. The plans are subjected to change as may be required by relevant authorities. All areas and measurements stated herein as approximate and subject to final survey.

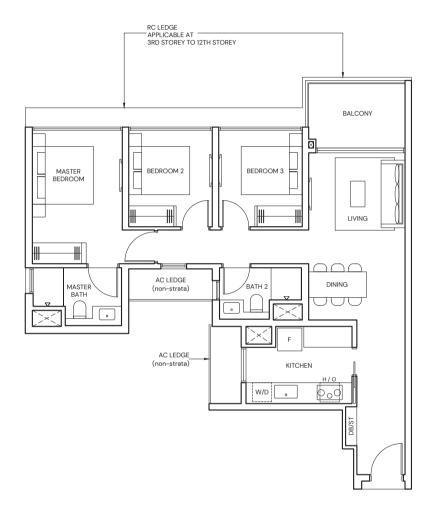


3-BEDROOM

TYPE C3

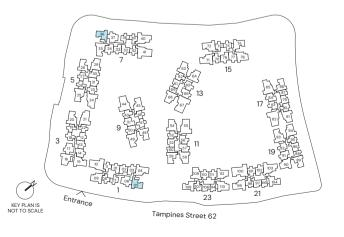
88 sqm / 947 sqft

BLK 1 #02-05 to #12-05 BLK 7 #02-36 to #12-36





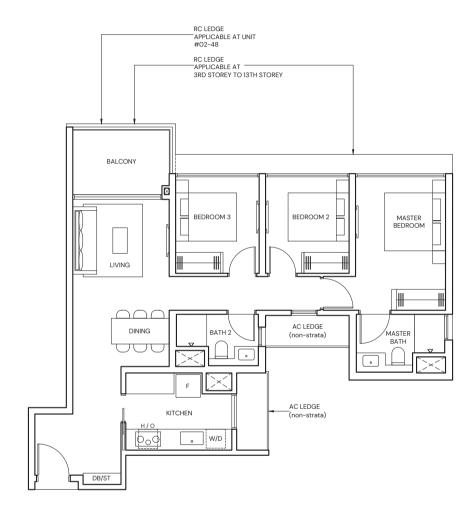
Area includes Private Enclosed Space (PES) or Balcony, where applicable. All AC ledges and RC ledges (non-load bearing) are excluded from strata area. The plans are subjected to change as may be required by relevant authorities. All areas and measurements stated herein as approximate and subject to final survey.



TYPE C4

88 sqm / 947 sqft

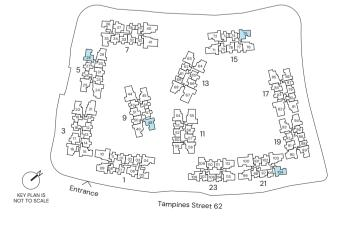
BLK 5 #02-28 to #13-28 BLK 9 #02-48 to #07-48 BLK 15 #02-75 to #12-75 BLK 21 #02-104* to #12-104*



* Mirrored Unit



Area includes Private Enclosed Space (PES) or Balcony, where applicable. All AC ledges and RC ledges (non-load bearing) are excluded from strata area. The plans are subjected to change as may be required by relevant authorities. All areas and measurements stated herein as approximate and subject to final survey.

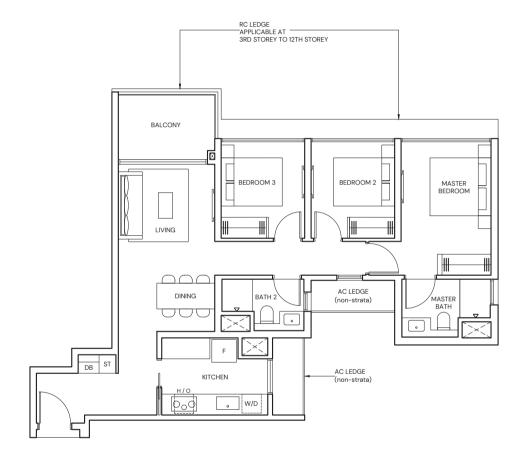



3-BEDROOM

TYPE C5

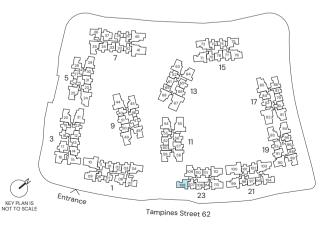
88 sqm / 947 sqft

BLK 23 #02-108 to #12-108





Area includes Private Enclosed Space (PES) or Balcony, where applicable. All AC ledges and RC ledges (non-load bearing) are excluded from strata area. The plans are subjected to change as may be required by relevant authorities. All areas and measurements stated herein as approximate and subject to final survey.



TYPE CP1 99 sqm / 1066 sqft

BLK 13 #02-68 to #12-68

BLK 13 #03-64 to #12-64

TYPE CP1(p) 99 sqm / 1066 sqft

BLK 13 #02-64

RC LEDGE
APPLICABLE AT UNIT—
#02-68

RC LEDGE
APPLICABLE AT

SRD STOREY TO 12TH STOREY

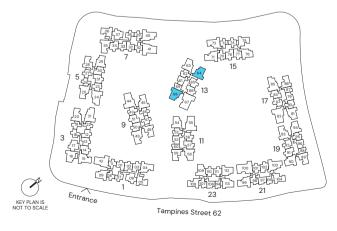
BEDROOM 2

BEDROOM 3



0 1 2 3 4 5M

Area includes Private Enclosed Space (PES) or Balcony, where applicable. All AC ledges and RC ledges (non-load bearing) are excluded from strata area. The plans are subjected to change as may be required by relevant authorities. All areas and measurements stated herein as approximate and subject to final survey.

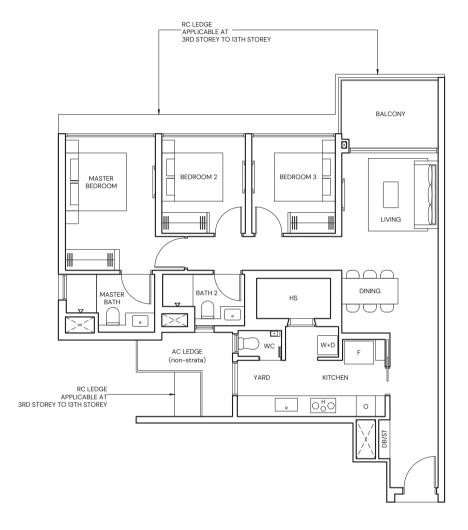


3-BEDROOM PREMIUM

TYPE CP2

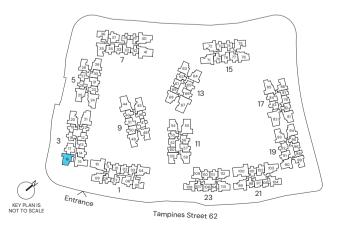
99 sqm / 1066 sqft

BLK 3 #02-16 to #13-16



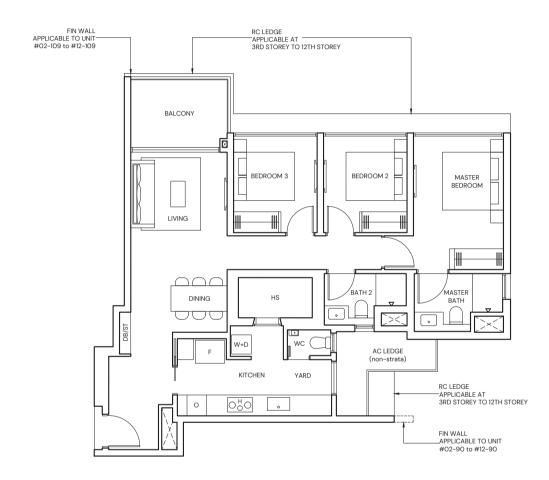


Area includes Private Enclosed Space (PES) or Balcony, where applicable. All AC ledges and RC ledges (non-load bearing) are excluded from strata area. The plans are subjected to change as may be required by relevant authorities. All areas and measurements stated herein as approximate and subject to final survey.



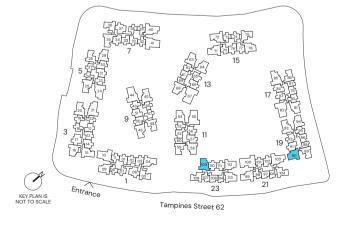
TYPE CP3 99 sqm / 1066 sqft

BLK 19 #02-90 to #12-90 BLK 23 #02-109 to #12-109





Area includes Private Enclosed Space (PES) or Balcony, where applicable. All AC ledges and RC ledges (non-load bearing) are excluded from strata area. The plans are subjected to change as may be required by relevant authorities. All areas and measurements stated herein as approximate and subject to final survey.

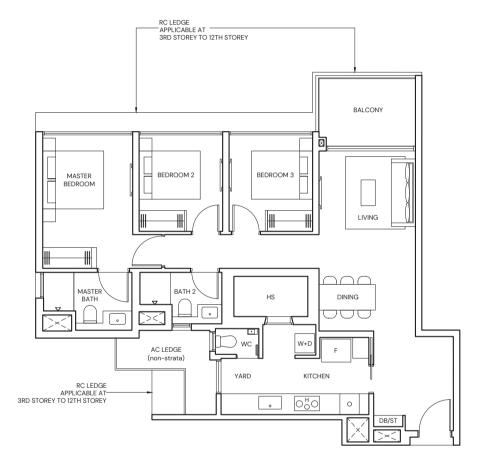


3-BEDROOM PREMIUM

TYPE CP4

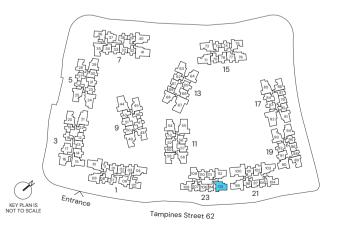
99 sqm / 1066 sqft

BLK 23 #02-113 to #12-113





Area includes Private Enclosed Space (PES) or Balcony, where applicable. All AC ledges and RC ledges (non-load bearing) are excluded from strata area. The plans are subjected to change as may be required by relevant authorities. All areas and measurements stated herein as approximate and subject to final survey.

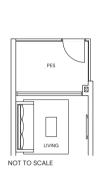


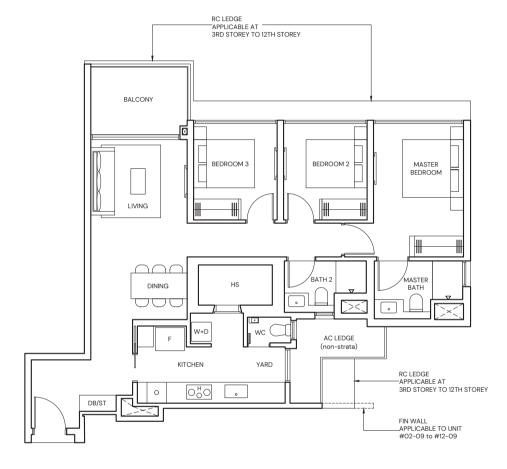
79


TYPE CP5
99 sqm / 1066 sqft

BLK 1 #02-09 to #12-09 BLK 11 #03-58 to #08-58 TYPE CP5(p) 99 sqm / 1066 sqft

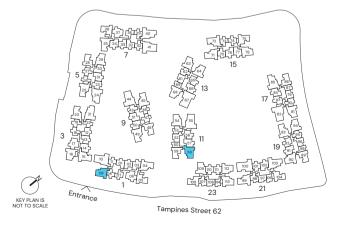
BLK 11 #02-58







Area includes Private Enclosed Space (PES) or Balcony, where applicable. All AC ledges and RC ledges (non-load bearing) are excluded from strata area. The plans are subjected to change as may be required by relevant authorities. All areas and measurements stated herein as approximate and subject to final survey.



3-BEDROOM PREMIUM

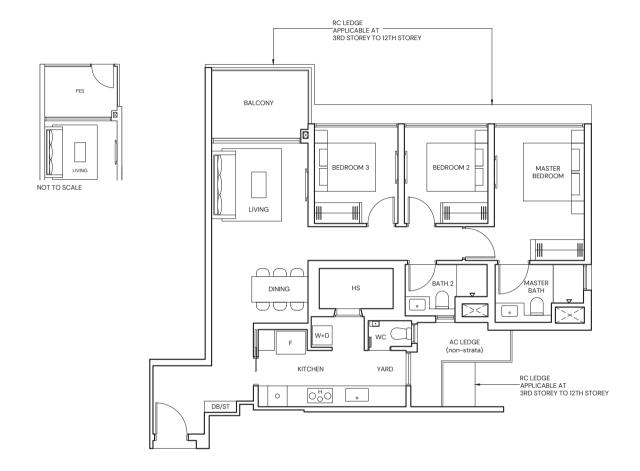
TYPE CP6


99 sqm / 1066 sqft

TYPE CP6(p)
99 sqm / 1066 sqft

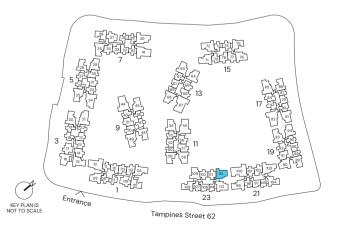
BLK 23 #03-112 to #12-112

BLK 23 #02-112





Area includes Private Enclosed Space (PES) or Balcony, where applicable. All AC ledges and RC ledges (non-load bearing) are excluded from strata area. The plans are subjected to change as may be required by relevant authorities. All areas and measurements stated herein as approximate and subject to final survey.



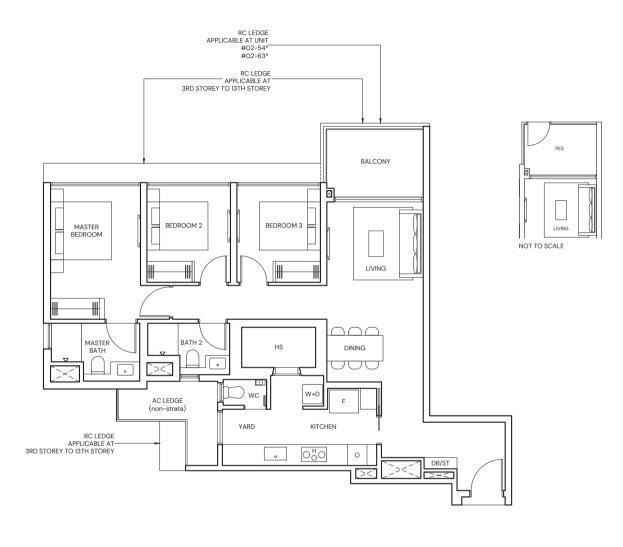
TYPE CP7

100 sqm / 1076 sqft

BLK 5 #03-29 to #13-29 BLK 11 #02-54* to #07-54* BLK 13 #02-63* to #12-63* BLK 15 #03-76 to #12-76 BLK 17 #03-81* to #12-81* BLK 19 #02-94 to #12-94

TYPE CP7(p) 100 sqm / 1076 sqft

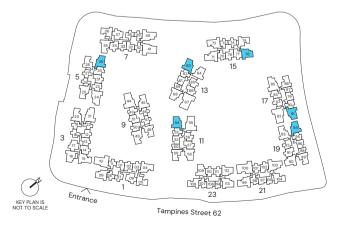
BLK 5 #02-29 BLK 15 #02-76



* Mirrored Unit

0 1 2 3 4 5M

Area includes Private Enclosed Space (PES) or Balcony, where applicable. All AC ledges and RC ledges (non-load bearing) are excluded from strata area. The plans are subjected to change as may be required by relevant authorities. All areas and measurements stated herein as approximate and subject to final survey.

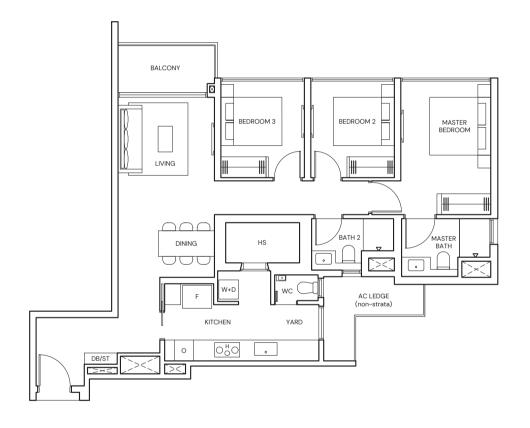



3-BEDROOM PREMIUM

TYPE CP8

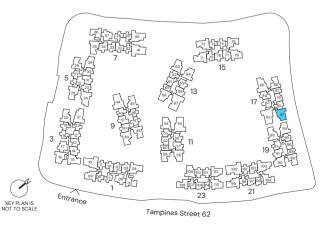
98 sqm / 1055 sqft

BLK 17 #02-81





Area includes Private Enclosed Space (PES) or Balcony, where applicable. All AC ledges and RC ledges (non-load bearing) are excluded from strata area. The plans are subjected to change as may be required by relevant authorities. All areas and measurements stated herein as approximate and subject to final survey.



83

TYPE CPS1

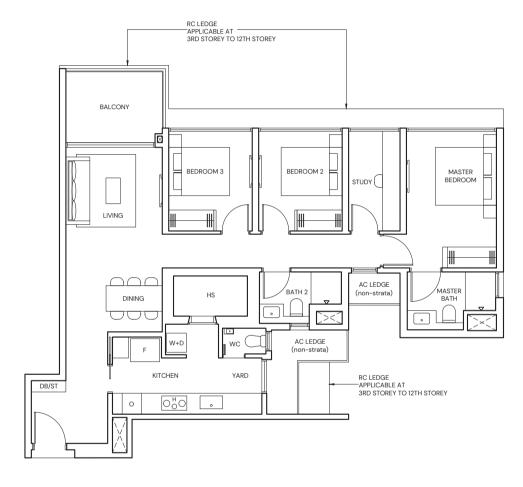
108 sqm / 1163 sqft

TYPE CPS1(p) 108 sqm / 1163 sqft

BLK 19 #03-93 to #12-93

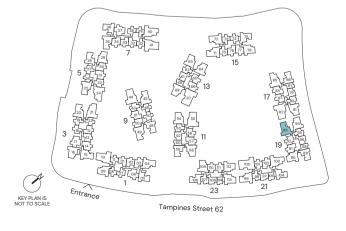
BLK 19 #02-93







Area includes Private Enclosed Space (PES) or Balcony, where applicable. All AC ledges and RC ledges (non-load bearing) are excluded from strata area. The plans are subjected to change as may be required by relevant authorities. All areas and measurements stated herein as $% \left(1\right) =\left(1\right) \left(1\right$ approximate and subject to final survey.



3-BEDROOM PREMIUM + STUDY

TYPE CPS2

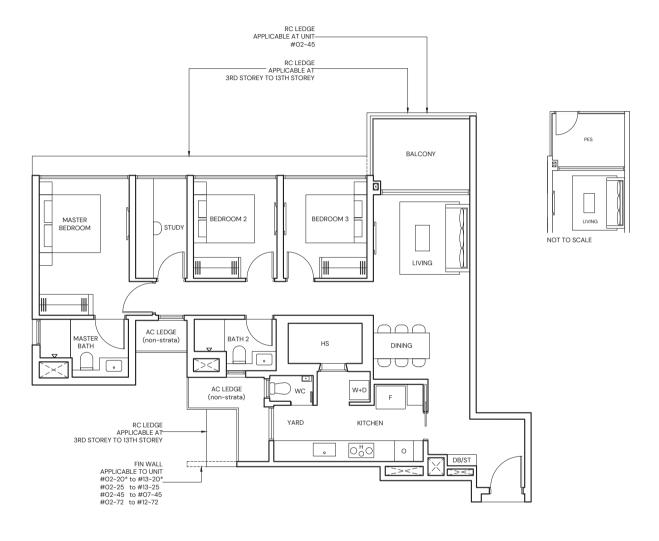
108 sqm / 1163 sqft

BLK 1 #03-04* to #12-04* BLK 3 #02-20* to #13-20* BLK 5 #02-25 to #13-25 BLK 9 #02-45 to #07-45

BLK 15 #02-72 to #12-72

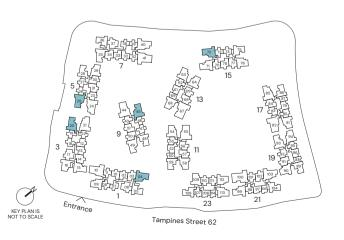
TYPE CPS2(p) 108 sqm / 1163 sqft

BLK 1 #02-04*



* Mirrored Unit

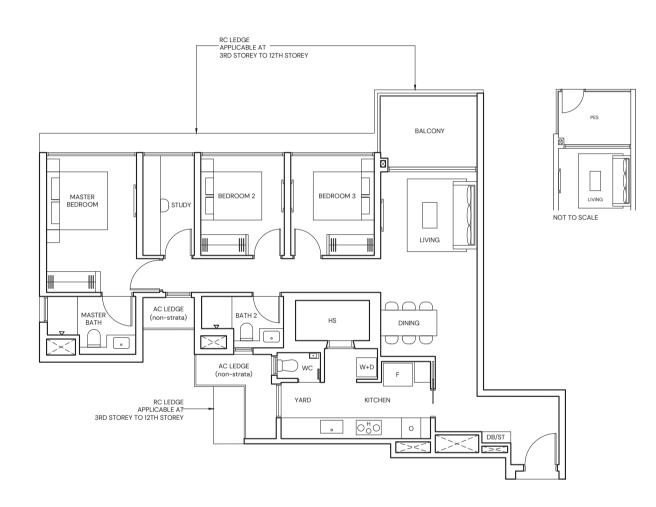
Area includes Private Enclosed Space (PES) or Balcony, where applicable. All AC ledges and RC ledges (non-load bearing) are excluded from strata area. The plans are subjected to change as may be required by relevant authorities. All areas and measurements stated herein as approximate and subject to final survey.



TYPE CPS3
109 sqm / 1173 sqft

TYPE CPS3(p) 109 sqm / 1173 sqft

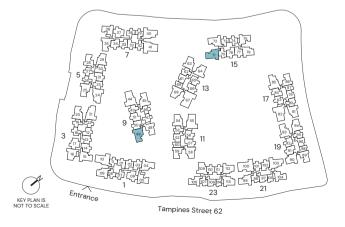
BLK 9 #03-49 to #08-49 BLK 15 #03-71* to #12-71* BLK 9 #02-49 BLK 15 #02-71*



* Mirrored Unit

0 1 2 3 4 5M

Area includes Private Enclosed Space (PES) or Balcony, where applicable. All AC ledges and RC ledges (non-load bearing) are excluded from strata area. The plans are subjected to change as may be required by relevant authorities. All areas and measurements stated herein as approximate and subject to final survey.

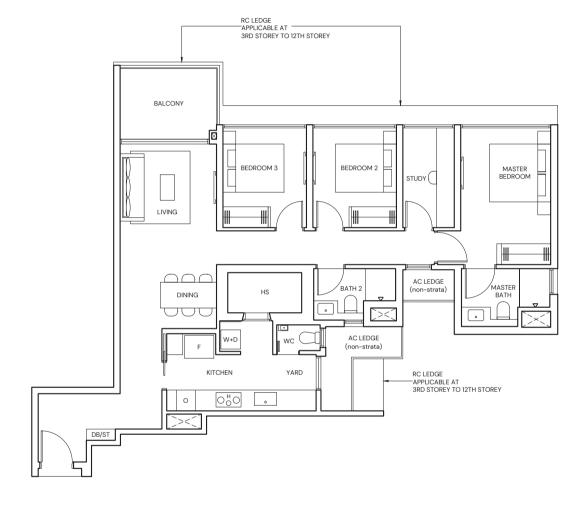


3-BEDROOM PREMIUM + STUDY

TYPE CPS4

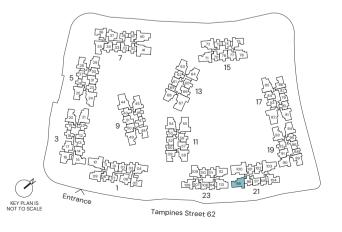
110 sqm / 1184 sqft

BLK 21 #02-99 to #12-99



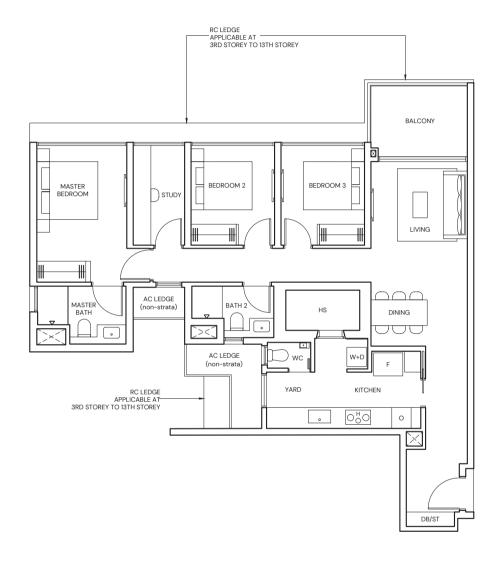


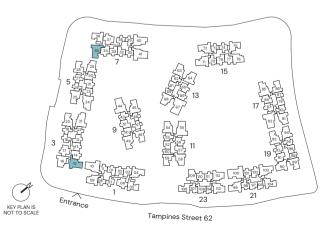
Area includes Private Enclosed Space (PES) or Balcony, where applicable. All AC ledges and RC ledges (non-load bearing) are excluded from strata area. The plans are subjected to change as may be required by relevant authorities. All areas and measurements stated herein as approximate and subject to final survey.



TYPE CPS5 110 sqm / 1184 sqft


BLK 3 #02-15 to #13-15 BLK 7 #02-35 to #12-35







Area includes Private Enclosed Space (PES) or Balcony, where applicable. All AC ledges and RC ledges (non-load bearing) are excluded from strata area. The plans are subjected to change as may be required by relevant authorities. All areas and measurements stated herein as approximate and subject to final survey.



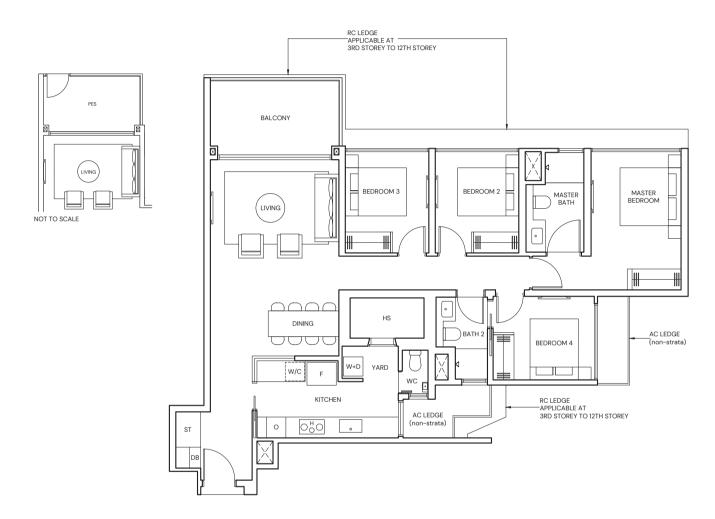
TYPE D1

124 sqm / 1335 sqft

BLK 21 #03-103 to #12-103

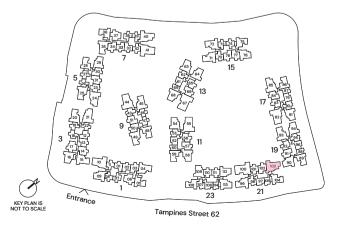
TYPE D1(p)
124 sqm / 1335 sqft

BLK 21 #02-103





Area includes Private Enclosed Space (PES) or Balcony, where applicable. All AC ledges and RC ledges (non-load bearing) are excluded from strata area. The plans are subjected to change as may be required by relevant authorities. All areas and measurements stated herein as approximate and subject to final survey.



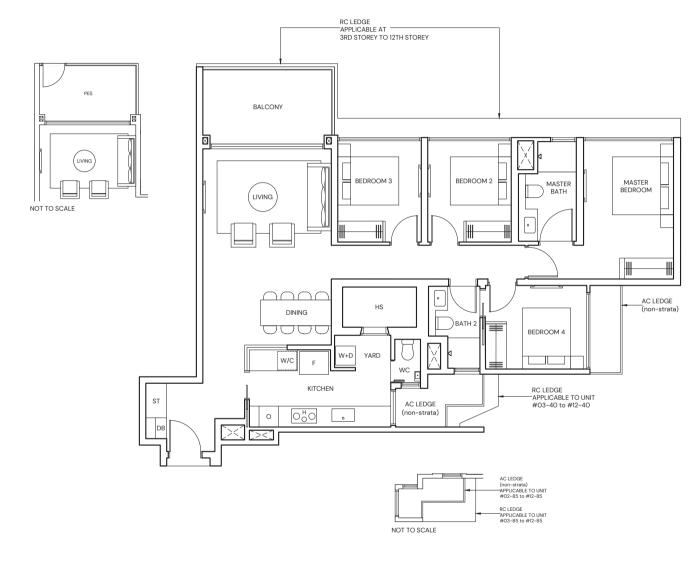
4-BEDROOM

TYPE D2

124 sqm / 1335 sqft

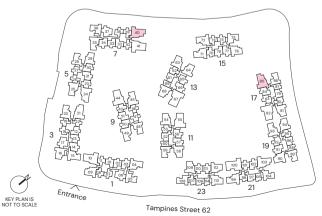
TYPE D2(p)
124 sqm / 1335 sqft

BLK 17 #02-85





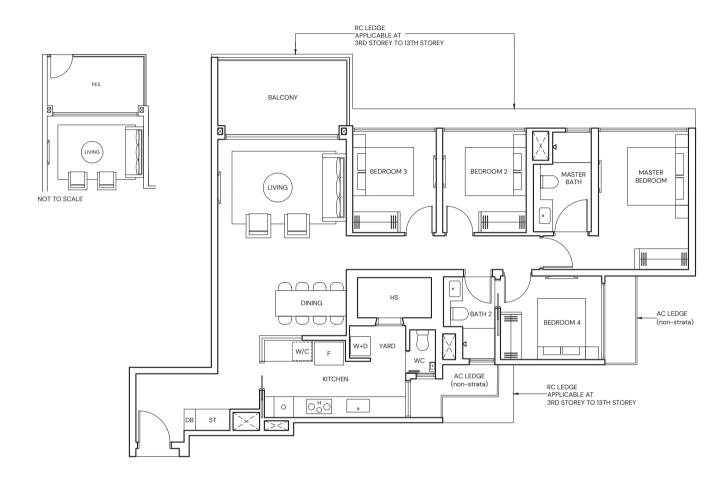
Area includes Private Enclosed Space (PES) or Balcony, where applicable. All AC ledges and RC ledges (non-load bearing) are excluded from strata area. The plans are subjected to change as may be required by relevant authorities. All areas and measurements stated herein as approximate and subject to final survey.



TYPE D3 125 sqm / 1345 sqft TYPE D3(p) 125 sqm / 1345 sqft

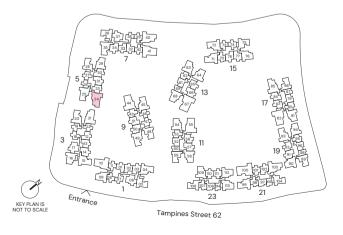
BLK 5 #03-24 to #13-24

BLK 5 #02-24





Area includes Private Enclosed Space (PES) or Balcony, where applicable. All AC ledges and RC ledges (non-load bearing) are excluded from strata area. The plans are subjected to change as may be required by relevant authorities. All areas and measurements stated herein as approximate and subject to final survey.



4-BEDROOM

TYPE D4

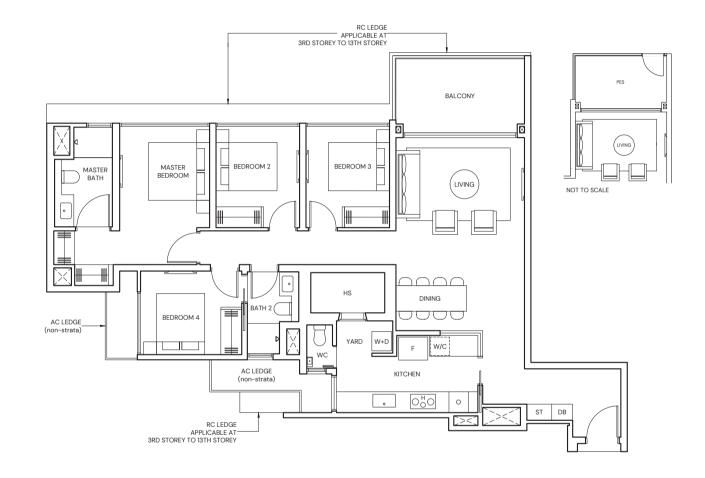
126 sqm / 1356 sqft


TYPE D4(p)

126 sqm / 1356 sqft

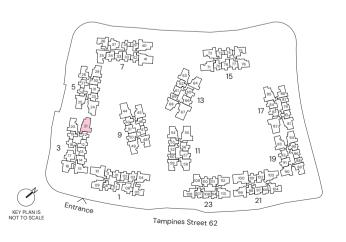
BLK 3 #03-21 to #13-21

BLK 3 #02-21





Area includes Private Enclosed Space (PES) or Balcony, where applicable. All AC ledges and RC ledges (non-load bearing) are excluded from strata area. The plans are subjected to change as may be required by relevant authorities. All areas and measurements stated herein as approximate and subject to final survey.

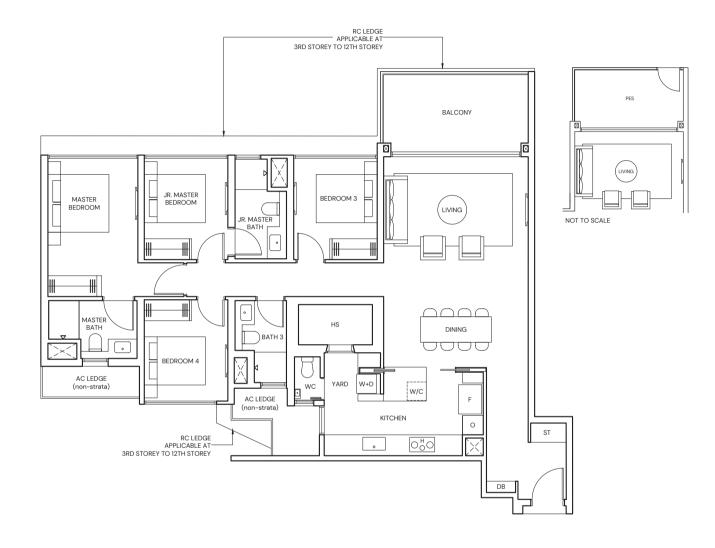



TYPE DP1

138 sqm / 1485 sqft

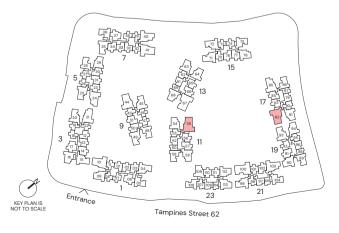
TYPE DP1(p)
138 sqm / 1485 sqft

BLK 11 #03-55 to #08-55 BLK 17 #03-82 to #12-82 BLK 11 #02-55 BLK 17 #02-82





Area includes Private Enclosed Space (PES) or Balcony, where applicable. All AC ledges and RC ledges (non-load bearing) are excluded from strata area. The plans are subjected to change as may be required by relevant authorities. All areas and measurements stated herein as approximate and subject to final survey.



4-BEDROOM PREMIUM

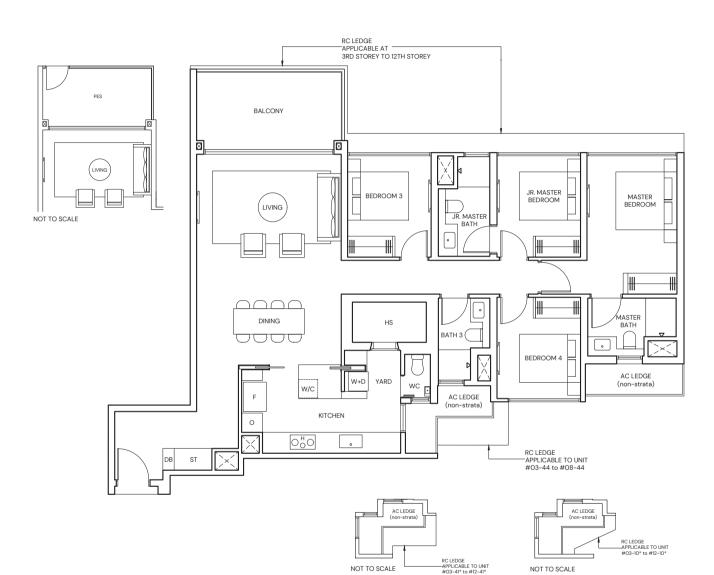
TYPE DP2

139 sqm / 1496 sqft

BLK 1 #03-10* to #12-10* BLK 7 #03-41* to #12-41* BLK 9 #03-44 to #08-44

TYPE DP2(p) 139 sqm / 1496 sqft

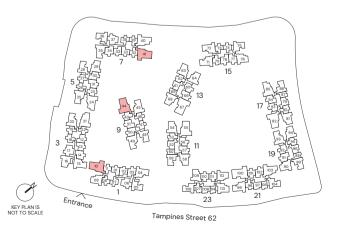
BLK 1 #02-10* BLK 7 #02-41* BLK 9 #02-44




* Mirrored Unit

0 1 2 3 4 51

Area includes Private Enclosed Space (PES) or Balcony, where applicable. All AC ledges and RC ledges (non-load bearing) are excluded from strata area. The plans are subjected to change as may be required by relevant authorities. All areas and measurements stated herein as approximate and subject to final survey.





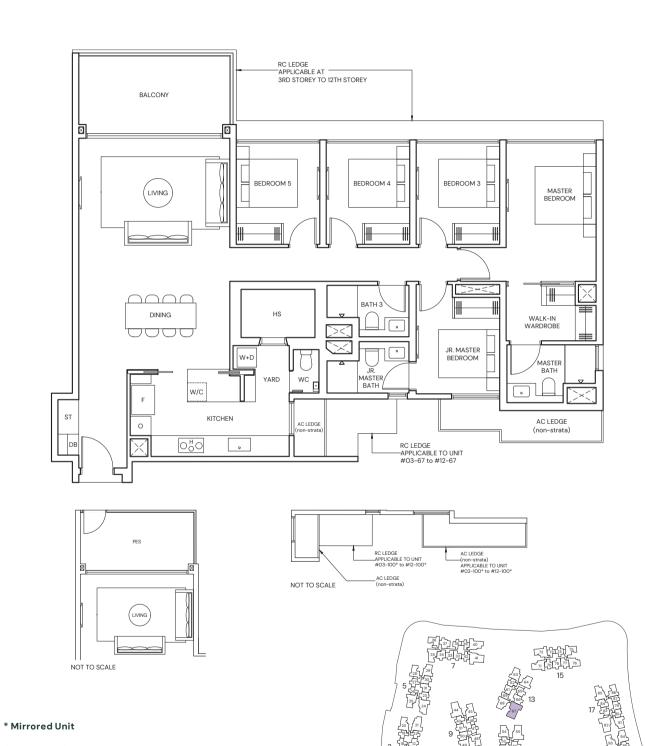
TYPE E1

156 sqm / 1679 sqft

BLK 13 #03-67 to #12-67 BLK 21 #03-100* to #12-100*

TYPE E1(p) 156 sqm / 1679 sqft

BLK 13 #02-67 BLK 21 #02-100*



KEY PLAN IS NOT TO SCALE

Tampines Street 62

Area includes Private Enclosed Space (PES) or Balcony, where applicable. All AC ledges and RC ledges (non-load bearing) are excluded from strata area. The plans are subjected to change as may be required by relevant authorities. All areas and measurements stated herein as

approximate and subject to final survey.